Fox Foot-Operated Safety Switch: Gives the Operator Extra Safety

The Fox, foot-operated safety switch, is used when the operator has to have both hands free during crucial safety device bypass operations. Fox is very safe because of its unique three-position function, doubled contacts and robust safety cover. Fox has been developed for industrial applications — i.e. it has high mechanical durability. Fox is used for set up on presses, bending machines, during adjustment of machinery, etc. Fox is available in single and double pedal versions. The double pedal is used for such tasks as jogging forward and reverse.

Safety Cover Protects Against Unintentional Actuation

To prevent accidental machine start by a person or falling objects, the Fox was designed with a robust metal safety cover. This feature fulfills the requirements outlined by EN 693 Machine Tools - Safety - Hydraulic Presses 5.4.6.1 that also requires that the switch permit access from one direction only. The robust aluminum safety cover can withstand harsh environments.

Three-Position Function - Fox 31/32

A safe three-position foot-operated device means that:

- Stop signals are provided in the top and bottom positions.
- Start/ready signals for separate starting are provided in a distinct middle position.
- After a stop in the bottom position, a start or clear signal cannot be given before the reset knob has been operated and then the pedal pushed into its middle position.

Two-Position Function - Fox 21/22

JOKAB SAFETY

A two-position foot-operated device means that:

- A stop signal is provided in the top, or pedal released, position.
- A start/ready signal for separate starting is given in the bottom, or fully depressed, position.

Safety Level

A high safety level is secured by monitoring the pedal's double contacts with one of our safety relays (see Connection Examples on page 48 in the Safety Relay section.)

Furthermore, the third 'emergency' position of the Fox 31/32 pedal enhances safety and is required during bypass for teach mode or jog mode.

Applications

- Presses
- Rolls
- Bending Machines
- Machine Adjustment, etc.

Features

- Control device that frees the hands
- Three-position pedal
- Highest safety level (category 4)
- Robust

Approvals



8

www.jokabsafetyna.com

Fox foot-operated

switches are available

in single and double pedal versions.

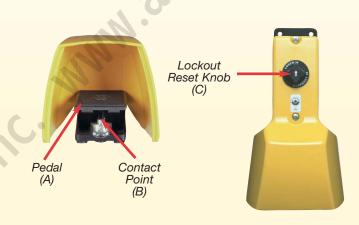
Fox Technical Data (all versions)

Manufacturer	JOKAB SAFETY
Ordering Data/Article Numbers	see page 29
Color	yellow and black
Rated Insulating Voltage Ui	690 V
Connection Cable Cross Sections Single Resp. Multi-Strand	1 - 4 mm²
Fine Wire with Core End Bush	2 2 2
(DIN 46228)	0.75 - 2.5 mm ²
Terminal Screws	M4
Short Circuit Protection, Fusible Cut-Out (gL)	25A max.
Insulation Requirements	
met up to	480V~
Ambient Operating Temperature	15°C to +60°C


Switching Capacity AC-15220 - 380 -	240 V, 6A 440 V, 4A 500 V, 3A	
Degree of Protection as per EN 60529, DIN VDE 0470/1	IP65	
Mechanical Life (Number of Operations)		
Position 2	1 x 10 ⁶	
Position 3	3 x 10⁵	
Material		
Safety Cover	Aluminum	
PedalShockproof ther	moplastic	
Weight (approx. with safety cover)		
Fox 31		
Fox 32	3.0 kg	
	-	

Fox Pedal Function

- **1.** The Pedal (A) is in its initial position. The contacts are open and the machine is stopped.
- 2. The contacts are closed when the pedal (A) is pressed down until the distinct contact point (B) is reached and the machine can now start.
- **3.** In an emergency situation, if the operator presses the pedal to the bottom, a stop signal is immediately sent to the machine (the contacts open). The switch is mechanically locked in this position it has to be reset before a new start can be made.
- **4.** Reset: The contacts will only be disengaged after the knob (C) is reset and the pedal is returned to its initial position (A).



Fox Versions



Fox 31 Pedal with three-position execution and reset knob.



Fox 32 Double pedal with three-position execution and reset knob.



Fox 21 Pedal with two-position execution.

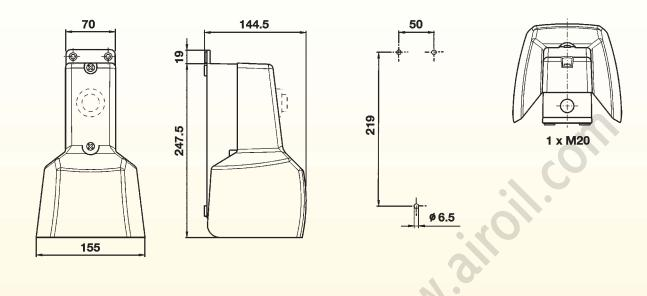
Note: Also available in a double pedal - Fox 22.

JOKAB SAFETY

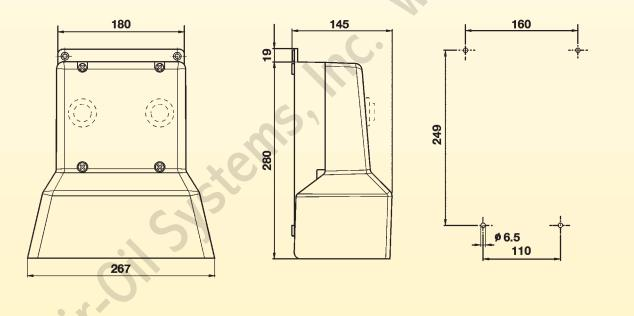
1-888-282-2123

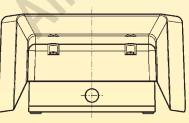
www.jokabsafetyna.com

Fox 31/21 Dimensions



Fox 32/22 Dimensions







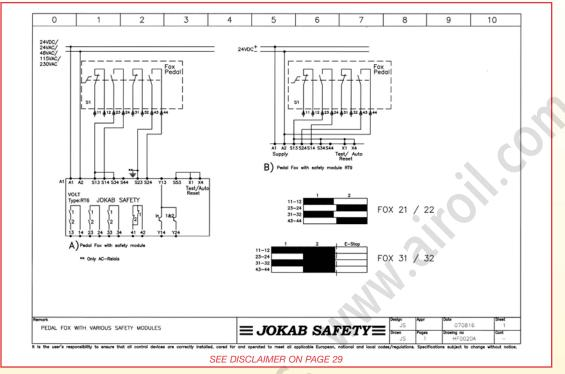
JOKAB SAFETY

www.jokabsafetyna.com

1-888-282-2123

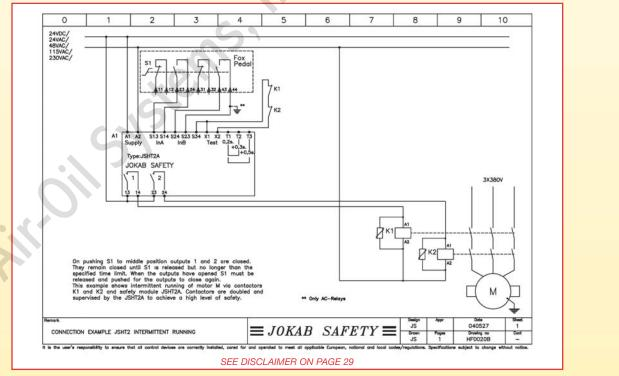
Fox Connection Example

Fox Pedal with Various Safety Modules



Fox 21 Connection Example

Fox with JHT2 Intermittent Running



JOKAB SAFETY

2

1-888-282-2123

www.jokabsafetyna.com